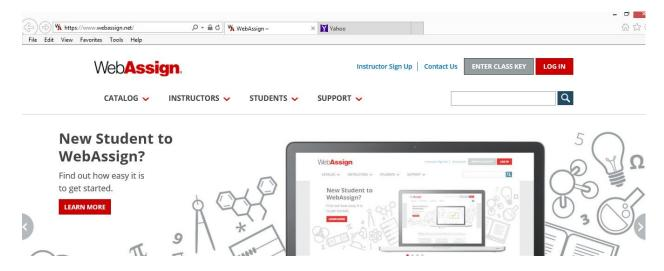
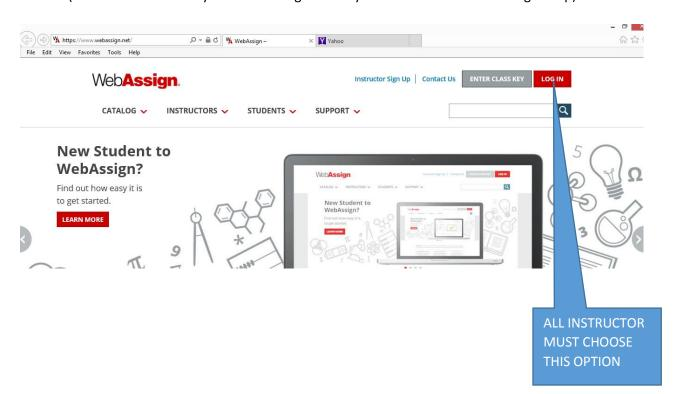
Steps to login to MAT 51 and assign HW, Quiz, Practice Midterm, Intervention, Practice Final and Practice CUNY exam

1) Go to the website: www.webassign.com

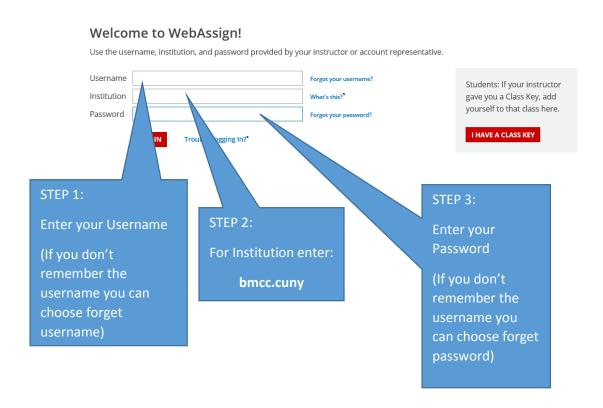
You will see the screen below:



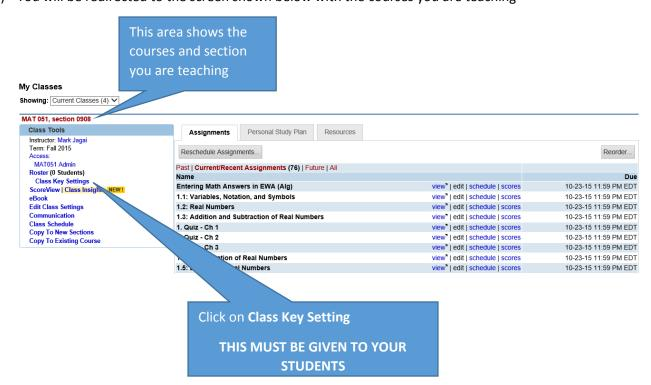
All instructor must click on LOGIN
 YOUR ACCOUNT HAS BEEN CREATED BY THE MATH DEPARTMENT
 (If this is the first time you are teaching MAT 51 you must meet with Mark Jagai asap)



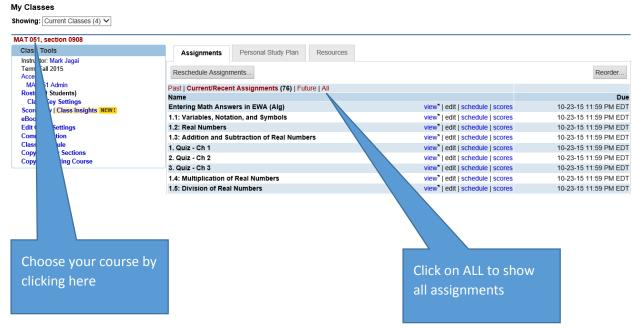
3) You will be redirected to the screen below Enter your **Username**, **Institution** and **Password** that was given to you by the Math Department: NOTE: ONCE YOU LOGIN YOU ARE THE INSTRUCTOR



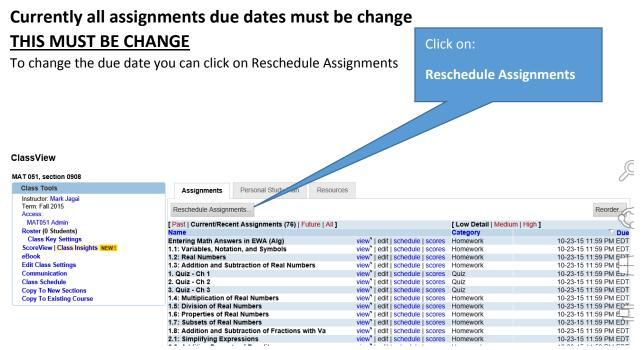
4) You will be redirected to the screen shown below with the courses you are teaching



5) Click on the course (MAT 051 section XXX)

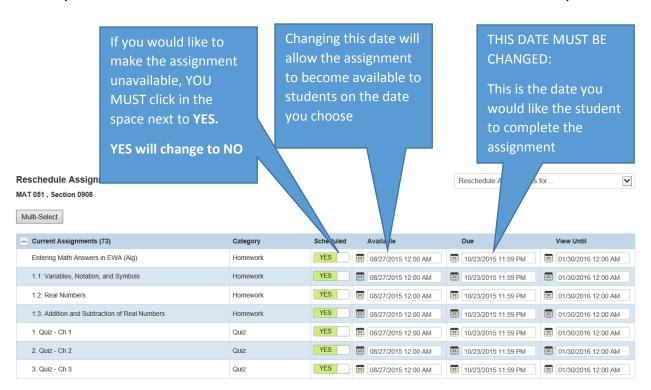


6) You will be redirected to the screen shown below:



NOTE: There are more than one ways to **Reschedule Assignment**. I find the way I am suggesting to be very simple.

7) You will be redirected to the screen below:
This is where you will assign the HW etc. and set the due dates
(IT IS EXTREMELY IMPORTANT THAT YOU SET A DUE DATE FOR EACH ASSIGNMENT)



8) You will now see all the assignments/quizzes/ Interventions/Practice Midterm/Practice Final as you scroll down the page

Click in the box and

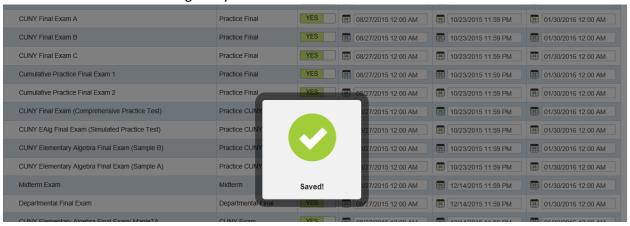


change the date

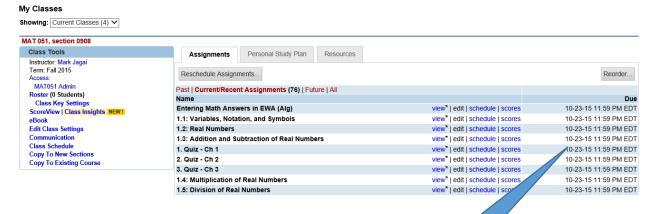
9) When you are finish you MUST click on save. Your changes will NOT be saved



10) You will see the screen showing that your work has been saved!



11) You will we redirected to the home screen once you save your work:



The new dates will now appear here if you changed them.